


Name.....

A Seaside Setting



<u>A Seaside Setting</u>

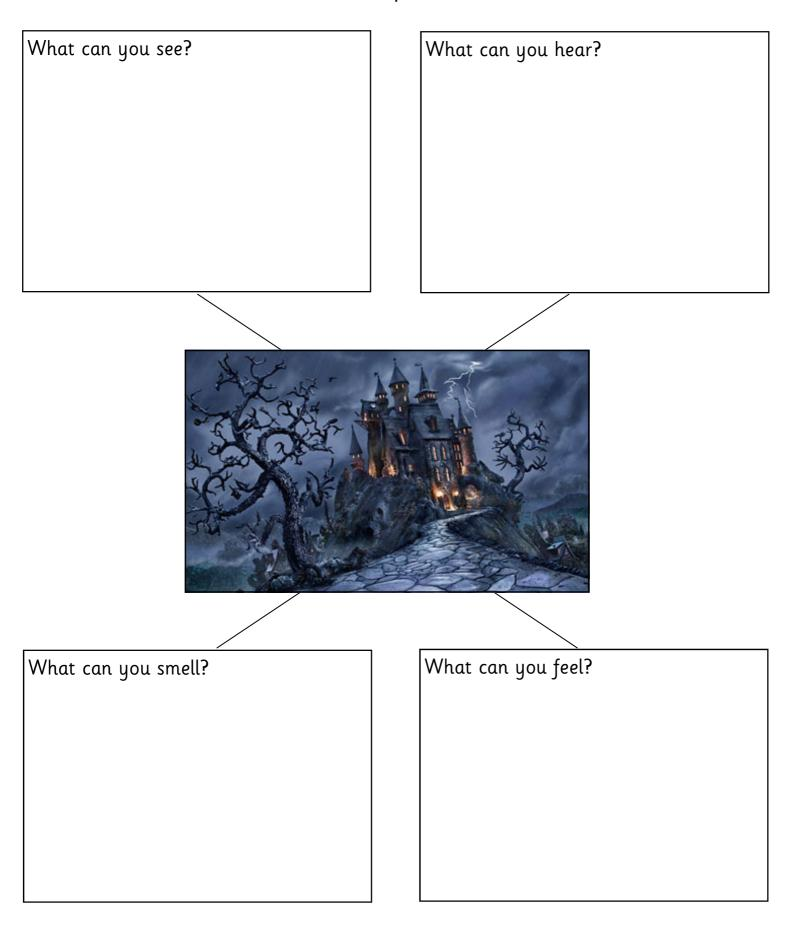
Write a description of the setting below. If you are not sure how to get started you can use the paragraph next to the picture to help you, but when you see the words **your turn** you will need to use your own ideas to help you to continue the sentences.

Remember to use adjectives and adverbs to make your description sound more interesting!



As I wandered along the beach I could see **your turn**. Close by, I could hear **your turn**. When I sat down I could feel **your turn**. I took a deep breath in and I could smell **your turn**.

Mr Stobbler's Spooky House



Mr Stobbler's Spooky House

Write a description of the setting below. If you are not sure how to get started you can use the paragraph next to the picture to help you, but when you see the words **your turn** you will need to use your own ideas to help you to continue the sentences.

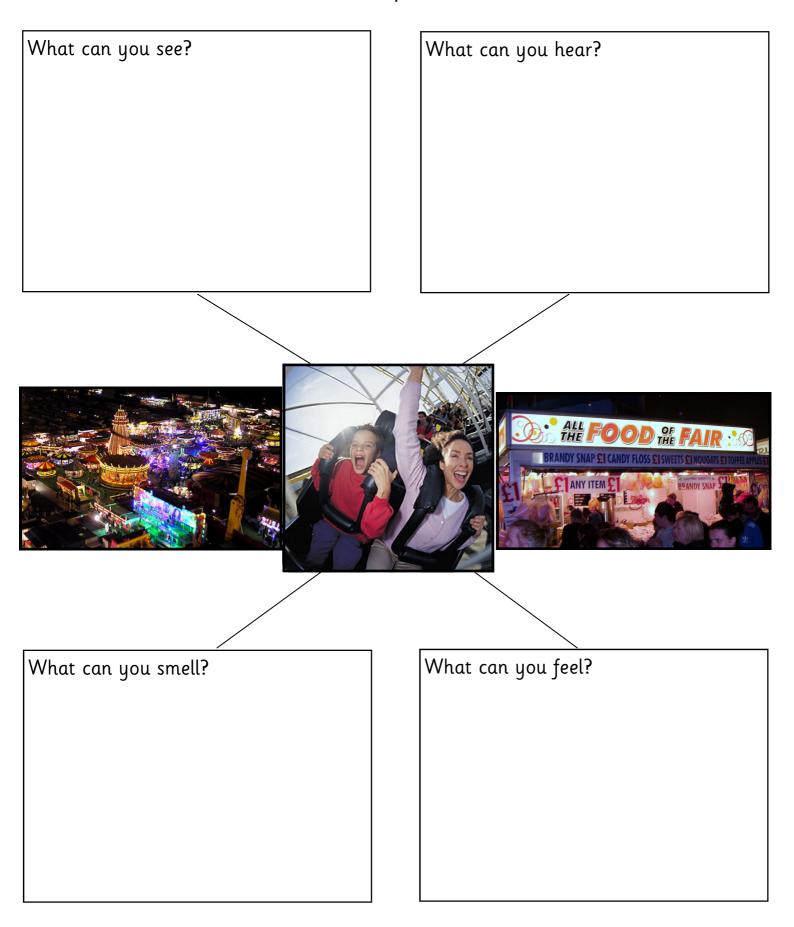
Remember to use adjectives and adverbs to make your description sound more interesting!



As moved nearer to Mr Stobbler's spooky house I could see <u>your</u> <u>turn</u>. Above my head I could hear <u>your turn</u>.

I began to feel **your turn**. I took a deep breath in and I could smell **your turn**.

All the Fun of the Fair



<u>All the Fun of the Fair</u>

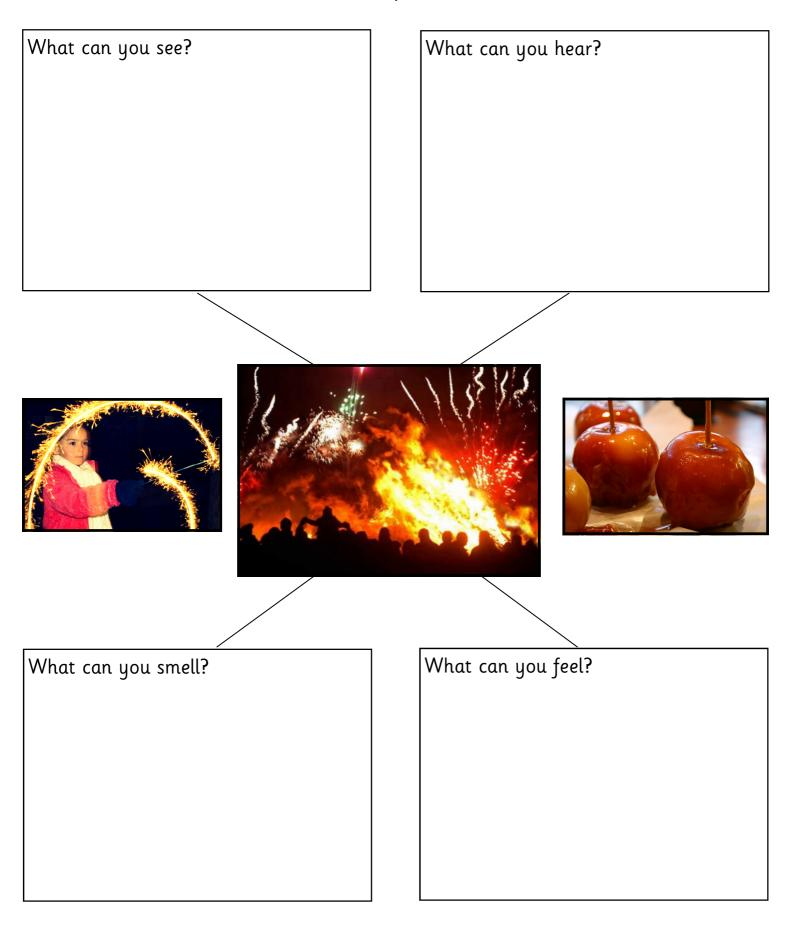
Write a description of the setting below. If you are not sure how to get started you can use the paragraph next to the picture to help you, but when you see the words **your turn** you will need to use your own ideas to help you to continue the sentences.

Remember to use adjectives and adverbs to make your description sound more interesting!



It was a dark and chilly night and as I entered the fairground, I was dazzled by the sight of **your turn**. My ears were rang with the sounds of **your turn**. I felt **your turn**. Delicious smells of **your turn** filled the air.

<u>Bonfire Night</u>



Bonfire Night

Write a description of the setting below. If you are not sure how to get started you can use the paragraph next to the picture to help you, but when you see the words **your turn** you will need to use your own ideas to help you to continue the sentences.

Remember to use adjectives and adverbs to make your description sound more interesting!

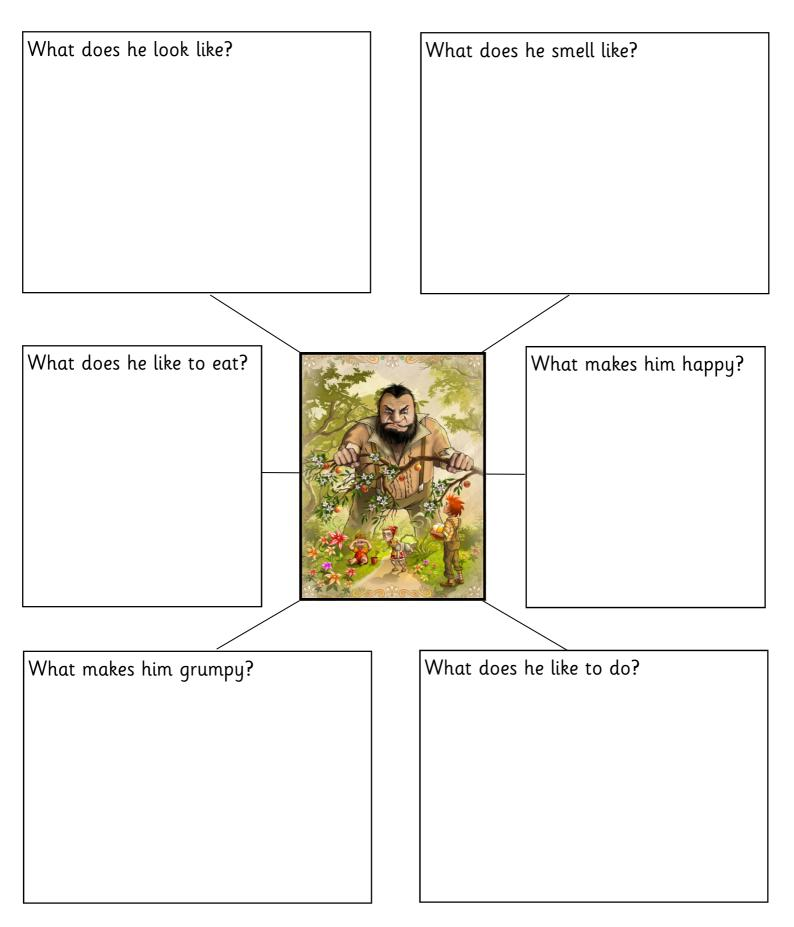




It was November 5th and finally the bonfire was alight! Above my head I could see **your turn**. My ears were tingled with the sounds of **your turn**. I felt **your turn**. Smells of **your turn** filled the air.

Judd the Giant

Look at the picture below. Can you describe the character of Judd the Giant? Read the questions in the boxes and make some notes. When you have finished, turn to the next page and write a character description of Judd the Giant.



Judd the Giant

Write a character description of Judd the Giant. Use the questions next to the picture to help you to organise your writing.

Remember to use adjectives and adverbs to make your description sound more interesting!



What does Judd the Giant looks like?

What does Judd the Giant smell like?

What does Judd the Giant like to eat?

What makes Judd the Giant happy?

What makes Judd the Giant grumpy?

What does Judd the Giant like to do?

<u>Wanda the Witch</u>

Look at the picture below. Can you describe the character of Wanda the Witch? Read the questions in the boxes and make some notes. When you have finished, turn to the next page and write a character description of Wanda the Witch.



<u>Wanda the Witch</u>

Write a character description of Wanda the Witch. Use the questions next to the picture to help you to organise your writing.

Remember to use adjectives and adverbs to make your description sound more interesting!

Where does Wanda the Witch live?

What does Wanda the Witch look like?

What does Wanda the Witch smell like?

What makes Wanda the Witch like to do?

What makes Wanda the Witch happy?

What makes Wanda the Witch angry?



Create a Good Character

Can you create your very own good character?


Make notes in the boxes below to help you to decide on your character's physical appearance and personality traits.

When you have made your notes, draw a picture of your character in the box at the bottom of the page.

What does your character look like?

Why is your character good?

What does your character like to do?



Create an Evil Character

Can you create your very own evil character?

Make notes in the boxes below to help you to decide on your character's physical appearance and personality traits.

When you have made your notes, draw a picture of your character in the box at the bottom of the page.

What is your character's name?		What does your character look like?
Where does your character live?]	

Why is your character evil?

What does your character like to do?

